

₽ VIDEO ENTRY SYSTEM



Modular entry panel



Born to stand out

Urmet revolutionises the world of entry panels by developing an authentic **icon of elegance**. The innovation of its design lays down new rules, paving the way to an emerging generation: **the Alpha Generation**.



urmet







Urmet presents Alpha: a line of modular entry panels for 2Voice and IPerCom systems, quick to install and easy to program.

DETAILS ON THE FOREGROUND

Its style is made up of details, that is why the Alpha entry panel has a sleek design, **without** any frame or projections: complete with flushmounted buttons which express a minimalist sense of modernity.

Nothing is left to chance, even a functional element such as **the horizontal lighting bar** for the camera is turned into an aesthetic motif. **A twilight sensor** manages the lighting system to ensure an optimal light at night.

REFINED MATCHINGS

Quality and elegance are ensured not only by shapes but also by the choice of materials and chromatic combinations. The **coated steel**, with a pleasing sand effect, joins **the methacrylate front plates** to offer visual harmony and high **resistance to UVA rays** at the same time.

STRENGTH IS THE NEW BEAUTY

Aesthetics is nothing without design.
That is why Alpha's finishings have been studied in detail, from the combinations of modules to their development, ensuring **maximum** resistance to external agents such as water and dust, and to any impact.

Protection class IP66 and IK08.



Simply superior technology

Performance and simplicity are the two key words that describe the Alpha entry panels. The technological research behind every feature helps to create an iconic object; **easy to install** and program, ensuring maximum efficiency with minimum effort.





IT AMPLIFIES PERFORMANCE

Alpha technology stands out for the high quality of sound and images, thanks to a high-performance wide-angle camera compliant with European standards.

IT MAKES CONNECTION EASIER

To make configuration as easy as possible, Alpha entry panels feature **two levels** of programming: **basic and advanced**.

Basic programming

For 2Voice **single-staircase** systems with up to **2 main** and **2 secondary entry panels**: it is carried out directly on the audio or audio/video module using the on-board buttons.

Advanced programming

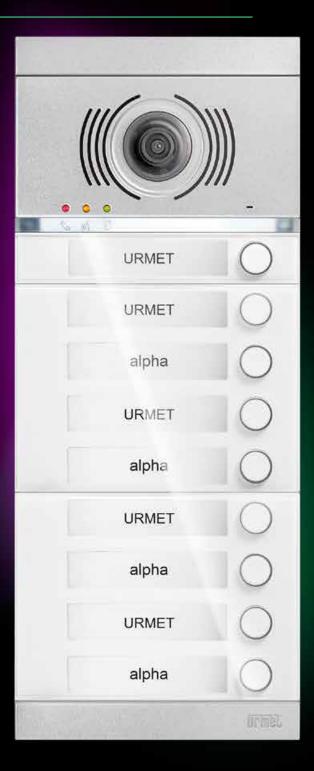
For all the other 2Voice system types: it is carried out by means of **smartphone/tablet/pc** with a WiFi Direct connection and without the need for any specific software; a normal browser is sufficient and **no Internet connection is required**.

IT REDUCES INSTALLATION TIME

Alpha entry panels have been designed to offer a **simple and fast** installation experience. The design allows the installer to join together modular elements in a **few steps**, minimising the use of screwdrivers and consequently the installation time.

All connections among modules are carried out by means of **supplied flat cables**, thus excluding local wirings.

Versatile and customised



TOTAL WHITE STYLE

Alpha offers the maximum level of customisation and this is extended to its design which is available in classic black or in white; fulfilling the needs of different applications.



THE THINNEST ON THE MARKET

Alpha has been designed to be displayed and admired. For this reason, once it has been installed, its projection from the wall is practically non-existent, an unmatched record among all the modular entry panels currently on the market: only 12 mm for the flushmounting version and 29 mm for the surface wallmounting version.





DOUBLE ROW OF BUTTONS

Alpha meets any needs in terms of **performance**, **design** and **space**. For this reason, a version featuring buttons on **two rows** is available, allowing twice as many names to be added to the same overall space, if required.

Digital call module

Alpha is also available as a digital version with 3.5" colour display and soft touch buttons. Completely modular, it allows the door to be opened with a numerical code and can manage 2 entry doors/gates (pedestrian and driveway entrance). Specific categories of users can be selected in the directory to speed up the search, e.g. lawyers, doctors or other professionals. Lastly, it features a user code for emergency calls which activates when several buttons are pressed at the same time.



THE DIGITAL
CALL MODULE
IS COMPLETELY MODULAR,
MADE UP
OF SINGLE ELEMENTS
TO CREATE ANY
TYPE OF COMBINATION.



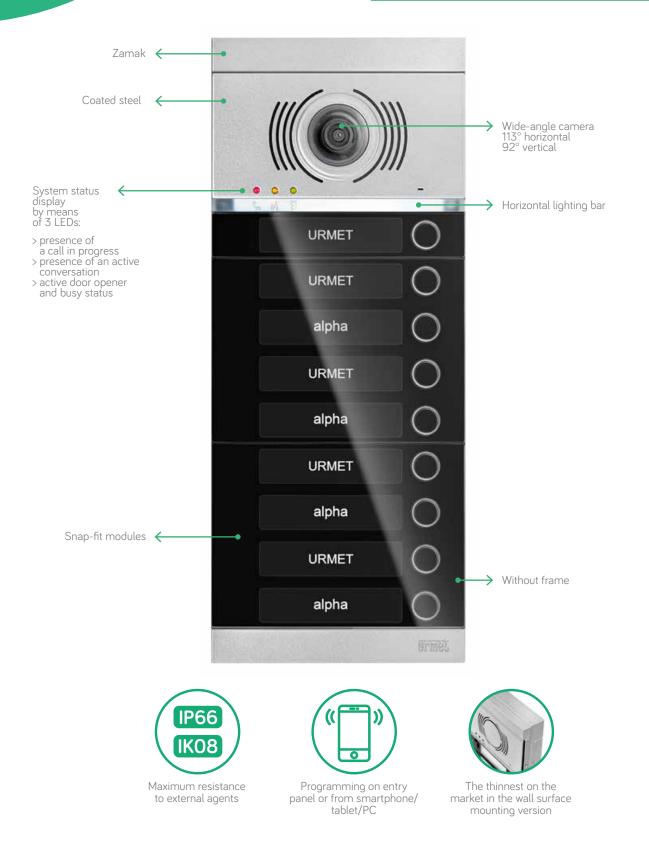


Wide-angle camera



time

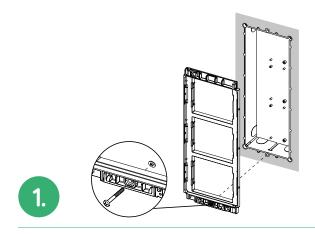
The first modular entry panel without a frame



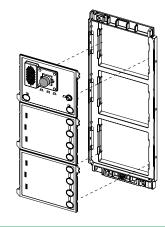
Assembly in a few steps

The assembly requires minimal tools, used only for fixing the wall frame and connecting the **column** and the electric lock. All the other components of Alpha entry panels are designed for a **snap-fit assembly**, while the connections among modules are carried out using the pre-wired flat cables supplied.

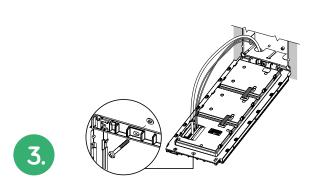




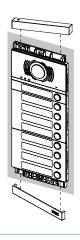
Using the screw supplied with the product, fix the lower part and the module holder wall frame, on the flush-mounting box on the wall.



Then insert the various snap-fit modules on the wall frame and connect them together using the supplied flat cables.



Connect the two wires of the 2Voice riser and those of the electric lock, fixing all with the other screw on the wall frame upper side.



Complete the installation by fitting the design front plates and the upper and lower heads.



SURFACE WALL MOUNTING VERSION



When installing a **surface wall mounting entry panel**, the wall frame will be replaced by a **housing with frame**.

Steps and product item numbers remain unchanged for the next assembly phases.

Designed to be modular

CUSTOMISATION
AND VERSATILITY
ARE THE KEY FEATURES
OF ALPHA ENTRY PANEL.

COMPOSITION

- 1. Define your needs and **choose** the most suitable system base **kit**.
- Audio system base kit 1183/622
- Audio/video system base kit 1783/724

Audio column kit 1783/748 Video column kit 1783/758

Audio/video system base kit with bluetooth relay 1783/725

WITH SINGLE BUTTON

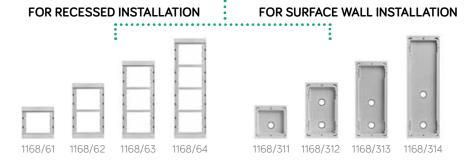
Audio/video system base kit with CallMe multiuser 1783/824 Video column kit with CallMe multi-user 1783/858

WITH DOUBLE BUTTON

- 2. Insert the audio or video front plate with single or double buttons.
- 3. Choose modules with 4 buttons (single version) or 8 buttons (double version).
- 4. Select the required button covering front plates.
- 5. Add the required accessory modules.

1168/140 1168/141 1168/140 1168/142 1168/130 1168/131 1168/130 1168/132 1168/8 1168/4 1168/11 1168/12 1168/24 1168/13 1168/14 1168/45 1168/50 1168/59

6. Choose the wall frames or the surface wall mounting boxes with frame to complete the entry panel.





PROGRAMMING FOR 2VOICE SYSTEMS


The installation of a single entry panel on a single column does not require any programming.

Basic level

For the installation of up to **2 main** and **2 secondary entry panels**, **BASIC programming** mode is sufficient and allows for the management of 5 operating parameters.

- MAIN or SECONDARY entry panel
- entry panel ID 0 or 1
- Door opener free or upon call
- One or two active buttons on audio or audio/video module
- Exchange call button YES/NO.

Only the button on the audio or audio/video module is used for programming.



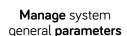
Advanced level

For all **other types** of installation or to change system parameters, **ADVANCED programming mode** is used; designed to be simple and intuitive as well.

It is activated with a **WiFi Direct connection** between the entry panel and **a smartphone**, **tablet or pc**, without using any additional software: **the Internet browser** already present on the device **is sufficient**. **Therefore**, **no Internet connection is required**.

By accessing the internal pages of the audio, audio/video or display unit (in the case of a digital call module), it is possible to:







Enter names and door opening codes



Match
single buttons
and apartments,
without topological or
installation limits





Save the configuration and send it to the module.
Store a copy of the programming file on a smartphone, tablet or pc, to be used for any future maintenance work



BLACK ENTRY PANEL

FRONT PLATES FOR BUTTON MODULES		
1168/11	1-BUTTON FRONT PLATE	
1168/12	2-BUTTON FRONT PLATE	
1168/13	3-BUTTON FRONT PLATE	
1168/14	4-BUTTON FRONT PLATE	
1168/24	DOUBLE 4-BUTTON FRONT PLATE	
1168/28	DOUBLE 8-BUTTON FRONT PLATE	













1168/12

1168/13

1168/14

1168/24

1168/28

FRONT PLATES FOR EXTERNAL UNIT		
1168/130	FRONT PLATE FOR AUDIO MODULE WITHOUT BUTTON AND DDA	
1168/131	FRONT PLATE FOR AUDIO MODULE WITH 1 BUTTON AND DDA	
1168/132	FRONT PLATE FOR AUDIO MODULE WITH 2 BUTTONS AND DDA	
1168/140	FRONT PLATE FOR AUDIO/VIDEO MODULE WITHOUT BUTTONS AND DDA	
1168/141	FRONT PLATE FOR AUDIO/VIDEO MODULE WITH 1 BUTTON AND DDA	
1168/142	FRONT PLATE FOR MODULE AUDIO/VIDEO MODULE WITH 2 BUTTONS AND DDA	













1168/130

30 1168/131

1168/132

1168/140

1168/141

1168/142

SPECIAL MODULES AND DOOR OPENERS		
1168/1	DIGITAL DIRECTORY DISPLAY MODULE	
1168/45	MIFARE PLUS PROXIMITY KEY READER MODULE	
1168/46	KEYPAD MODULE (for call module or code keypad module)	
1168/48	MODULE FOR HEARING IMPAIRED PEOPLE (ILA)	
1168/49	ALPHABETIC KEYPAD MODULE (for call module)	
1168/50	STREET NUMBER MODULE	
1168/59	DLIMMY MODULE	















1168/1

1168/45

1168/46

1168/49

1168/48

1168/4

1168/8

BUTTON MODULES

1168/50

4-BUTTON MODULE

8-BUTTON MODULE

1168/59

OUTDOOR STATIONS		
1083/38	EXTERNAL AUDIO UNIT WITH 2VOICE DDA	
1083/39	EXTERNAL AUDIO UNIT WITH INPUT FOR CCTV CAMERA	
1083/48	EXTERNAL AUDIO-VIDEO UNIT WITH 2VOICE DDA	
1060/48	IPERCOM EXTERNAL AUDIO-VIDEO UNIT	













1083/38 1083/38

1083/48

1060/48

1168/8

WHITE ENTRY PANEL

FRONT PLA	FRONT PLATES FOR BUTTON MODULES		
1168/11W	1-BUTTON FRONT PLATE		
1168/12W	2-BUTTON FRONT PLATE		
1168/13W	3-BUTTON FRONT PLATE		
1168/14W	4-BUTTON FRONT PLATE		
1168/24W	DOUBLE 4-BUTTON FRONT PLATE		
1168/28W	DOUBLE 8-BUTTON FRONT PLATE		













1168/11W

1168/12W

1168/13W

1168/14W

1168/24W

1168/28W

FRONT PLATES FOR EXTERNAL UNIT		
1168/130W	FRONT PLATE FOR AUDIO MODULE WITHOUT BUTTONS AND DDA	
1168/131W	FRONT PLATE FOR AUDIO MODULE WITH 1 BUTTON AND DDA	
1168/132W	FRONT PLATE FOR AUDIO MODULE WITH 2 BUTTONS AND DDA	
1168/140W	FRONT PLATE FOR AUDIO/VIDEO MODULE WITHOUT BUTTONS AND DDA	
1168/141W	FRONT PLATE FOR AUDIO/VIDEO MODULE WITH 1 BUTTON AND DDA	
1168/142W	FRONT PLATE FOR MODULE AUDIO/VIDEO MODULE WITH 2 BUTTONS AND DDA	













1168/130W

1168/131W

1168/132W

1168/140W

1168/141W

1168/142W

SPECIAL MODULES AND DOOR OPENERS

OI LOW IL I'I	OBOLLO / IIID DOOK OF LITERO	
1168/45W	MIFARE PLUS PROXIMITY KEY READER MODULE	
1168/48W	MODULE FOR HEARING IMPAIRED PEOPLE (ILA)	
1168/50W	STREET NUMBER MODULE	
1168/59W	DUMMY MODULE	









1168/45W

1168/48W

1168/50W

1168/59W

OUTDOOR STATIONS		
1083/38	EXTERNAL AUDIO UNIT WITH 2VOICE DDA	
1083/39	EXTERNAL AUDIO UNIT WITH INPUT FOR CCTV CAMERA	
1083/48	EXTERNAL AUDIO-VIDEO UNIT WITH 2VOICE DDA	
1060/48	IPERCOM EXTERNAL ALIDIO-VIDEO LINIT	









BUTTON M	MODULES	
1168/4	4-BUTTON MODULE	
1168/8	8-BUTTON MODULE	





1083/38 1083/38

1083/48

1060/48

1168/4 1168/8

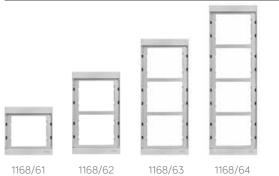
1168/103



DOOR OPE	NER MODULE ACCESSORIES
1125/53	10 MIFARE PLUS PROXIMITY KEYS
ACCESSO	RIES
1168/100	PACKAGE WITH 10 NAME TAGS AND 2 STREET NUMBER TAGS, BLACK COLOUR
1168/101	PACKAGE WITH 10 NAME TAGS AND 2 STREET NUMBER TAGS, BLACK, WHITE COLOUR
1168/102	DOUBLE-BUTTON PACKAGE WITH 10 NAME TAGS AND 2 STREET NUMBER TAGS. BLACK COLOUR

DOUBLE-BUTTON PACKAGE WITH 10 NAME TAGS AND 2 STREET NUMBER TAGS, WHITE COLOUR

WALL FLUSH-MOUNTING FRAMES AND WALL FRAMES		
1168/61	1-MODULE WALL FRAME	
1168/62	2-MODULE WALL FRAME	
1168/63	3-MODULE WALL FRAME	
1168/64	4-MODULE WALL FRAME	



FLUSH-MOUNTING BOXES	
1145/51	1-MODULE FLUSH-MOUNTING BOX
1145/52	2-MODULE FLUSH-MOUNTING BOX
1145/53	3-MODULE FLUSH-MOUNTING BOX

4-MODULE FLUSH-MOUNTING BOX




	SINGS WITH WALL FRAME FOR SUR E WALL MOUNTING	
1168/311	1-MODULE HOUSING WITH WA	

1168/311	1-MODULE HOUSING WITH WALL FRAME
1168/312	2-MODULE HOUSING WITH WALL FRAME
1168/313	3-MODULE HOUSING WITH WALL FRAME
1168/314	4-MODULE HOUSING WITH WALL FRAME



FLUSH-MOUNTING FRAMES		
1168/611	1-MODULE 1-ROW FRAME	
1168/612	2-MODULE 1-ROW FRAME	
1168/613	3-MODULE 1-ROW FRAME	
1168/614	4-MODULE 1-ROW FRAME	
1168/624	4-MODULE 2-ROW FRAME	
1168/626	6-MODULE 2-ROW FRAME	
1168/639	9-MODULE 3-ROW FRAME	



ACCESSORIES FOR FRAMES AND HOUSINGS		
1168/401	RAIN SHIELD	
1168/800	FLAT CABLES KIT	
1168/801	HEADER SPARE KIT	
1168/802	HEADER KIT FOR FRONT RELEASE	



1145/54

Z V OICE 31	STEM BASE KIT
1183/622	2VOICE AUDIO SYSTEM BASE KIT Consisting of 1083/38 external audio unit, 1083/20A power unit and 2 Miro 1183/5 intercoms. To be completed with front panel featuring 0-1-2 buttons for the external unit. Expandable with additional modules and accessories, flush-mounting boxes and wall frames.
1783/723	2VOICE AUDIO DIGITAL SYSTEM BASE KIT Consisting of 1083/38 external audio unit, 1168/1 display module, 1168/46 numeric keypad module and 1083/20A power unit. To be completed with front panel featuring 0-1-2 buttons for the external unit. Expandable with additional modules and accessories, flush-mounting boxes and wall frames.
1783/724	2VOICE AUDIO/VIDEO SYSTEM BASE KIT Consisting of 1083/48 external audio/video unit and 1083/20A power unit. To be completed with front panel featuring 0-1-2 buttons for the external unit. Expandable with additional modules and accessories, flush-mounting boxes and wall frames.
1783/725	2VOICE VIDEO SYSTEM BASE KIT WITH BLUETOOTH RELAY Consisting of 1083/48 external audio/video unit, 1083/20A power unit and 1086/11 SclakUnit bluetooth relay, for door opening from smartphone. To be completed with front panel featuring 0-1-2 buttons for the external unit. Expandable with additional modules and accessories, flush-mounting boxes and wall frames.
1783/733	2VOICE VIDEO SYSTEM BASE KIT WITH KEYPAD AND DISPLAY Consisting of 1083/48 external audio/video unit, 1168/1 digital directory display module, 1168/46 keypad module and 1083/20A power unit. To be completed with front panel featuring 0-1-2 buttons for the external unit. Expandable with additional modules and accessories, flush-mounting boxes and wall frames.
1783/748	2VOICE AUDIO COLUMN KIT Consisting of 1083/38 external audio unit and 1083/50 column distributor. To be completed with front panel featuring 0-1-2 buttons for the external unit. Expandable with additional modules and accessories, flush-mounting boxes and wall frames.
1783/758	2VOICE VIDEO COLUMN KIT Consisting of 1083/48 external audio/video unit and 1083/50 column distributor. To be completed with front panel featuring 0-1-2 buttons for the external unit. Expandable with additional modules and accessories, flush-mounting boxes and wall frames.
1783/824	2VOICE AUDIO/VIDEO SYSTEM BASE KIT WITH CALLME MULTI-USER Consisting of 1083/48 external audio/video unit, 1083/20A power unit, 1083/55 4-user video distributor and 1083/83 CallMe multi-user call forwarding device. To be completed with front panel featuring 0-1-2 buttons for the external unit. Expandable with additional modules and accessories, flush-mounting boxes and wall frames.
1783/833	2VOICE AUDIO/VIDEO SYSTEM BASE KIT WITH CALLME MULTI-USER, KEYPAD AND DISPLAY Consisting of 1083/48 external audio/video unit, 1168/1 digital directory display module, 1168/46 keypad module, 1083/20A power unit, 1083/55 4-user video distributor and 1083/83 CallMe multi-user call forwarding device. To be completed with front panel featuring 0-1-2 buttons for the external unit. Expandable with additional modules and accessories, flush-mounting boxes and wall frames.
1783/858	2VOICE VIDEO COLUMN KIT WITH CALLME MULTI-USER Consisting of 1083/48 external audio/video unit, 1083/50 column distributor, 1083/55 4-user video distributor 1083/83 CallMe multi-user call forwarding device. To be completed with front panel featuring 0-1-2 buttons for the external unit. Expandable with additional modules and accessories, flush-mounting boxes and wall frames.

IPERCOM SYSTEM BASE KIT	
1060/643	EXPANDABLE VIDEO KIT WITH ALPHA ENTRY PANEL AND VOG7 VIDEO DOORPHONE, IPERCOM SYSTEM Consisting of 1761/31 VOG7 7" touchscreen video doorphone, 1060/48 external audio/video unit, 1168/141 front plate with 1 button, 1168/61 1-module wall frame, 1145/51 1-moduloe flush-mounting box and 1039/44 4 + 4 ports PoE switch. Expandable with additional modules and accessories, flush-mounting boxes and wall frames.
1060/644	EXPANDABLE VIDEO KIT WITH ALPHA ENTRY PANEL AND 1741 BASICVIDEO DOORPHONE, IPERCOM SYSTEM Consisting of 1741/1 1741 BASIC7" touchscreen video doorphone, 1060/48 external audio/video unit, 1168/141 front plate with 1 button, 1168/61 1-module wall frame, 1145/51 1-moduloe flush-mounting box and 1039/44 4 + 4 ports PoE switch. Expandable with additional modules and accessories, flush-mounting boxes and wall frames.







